


## PXF Lighting 73 Jutrzenki Street, 02-230 Warsaw, Poland

**2** +48 22 33 44 000, **3** +48 22 33 44 033



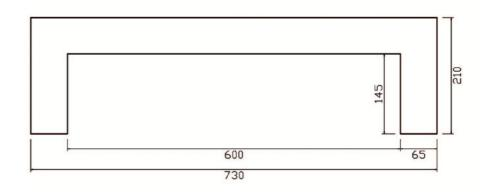
# Installation manual



## 230V/50Hz T5


## 1. Weight, sizes

Power	weight
1x14/24	2,5kg




## 2. Assembly

- **a)** take the fixture out the packaging carefully and put in safety place (table, floor)
- b) take fixing handles off, outside claps, dent and take opal plate off
- c) take power cable through hole of the fixing handles and screw handles to the wall with 665mm distance









### PXF Lighting 73 Jutrzenki Street, 02-230 Warsaw, Poland

**≅** +48 22 33 44 000, **글** +48 22 33 44 033



#### **d)** power connection


- connect wires with power cube as on scheme:

L1 – power phase of ballast

N - neutral wire

( ground wire





## e) assembly to wall/ceiling:

- place the fixture to screwed wall handles
- screw four hex screws inside fixture



## f) fluorescent lamp mounting

- put the protecting film off from the reflector
- lamps with correct power put into fixture, tightly place into sockets
- rotate fluorescent lamp 90°

#### g) put opal plate and outside claps

#### 3. Important warnings:

The manufacturer cannot be considered liable for any damages deriving from improper, wrong and unreasonable use of the fitting.

Luminaries may be installed by qualified personnel only.

Any manipulation inside the luminar when power supply is on causes the risk of electric shock.

Manufacturer is not responsible for any flaws caused by aviod using this manual.

Manufacturer reserves a right to change the construction of the product.

Do not assembly in places without air circulation.

To guarantee safety of fixture functions, please assembly according to instruction.

The European Directive 2002/96/EC on waste electrical and electronic equipment, requires that electric and electronic devices must be disposed of in the normal household waste. The crossed out wheeled bin is reproduced in order to remember obligations towards separately collection. For correct disposal, please use authorized waste disposal facilities or returned to the distributor at the date a new lighting fitting is purchased. Lamps, if disposed together with the lighting fitting, shall not be broken up since they contain substances which are highly polluting for the environment. Unauthorized disposal of the foregoing waste material is punishable by law. More details of directive available at: http://www.gios.gov.pl



